

European Innovation Partnership on Active & Healthy Ageing

Maria Iglesia Gomez

Head of Unit Innovation for Health and Consumers DG SANCO, European Commission

7 December 2012



European Innovation Partnership on Active & Healthy Ageing

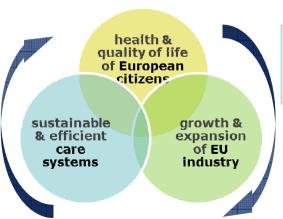
innovative collaboration



crosscutting, connecting & engaging stakeholders across sectors, from private & public sector

specific actions









Improving prescriptions and adherence to treatment



Better management of health: preventing falls



Preventing functional decline & frailty



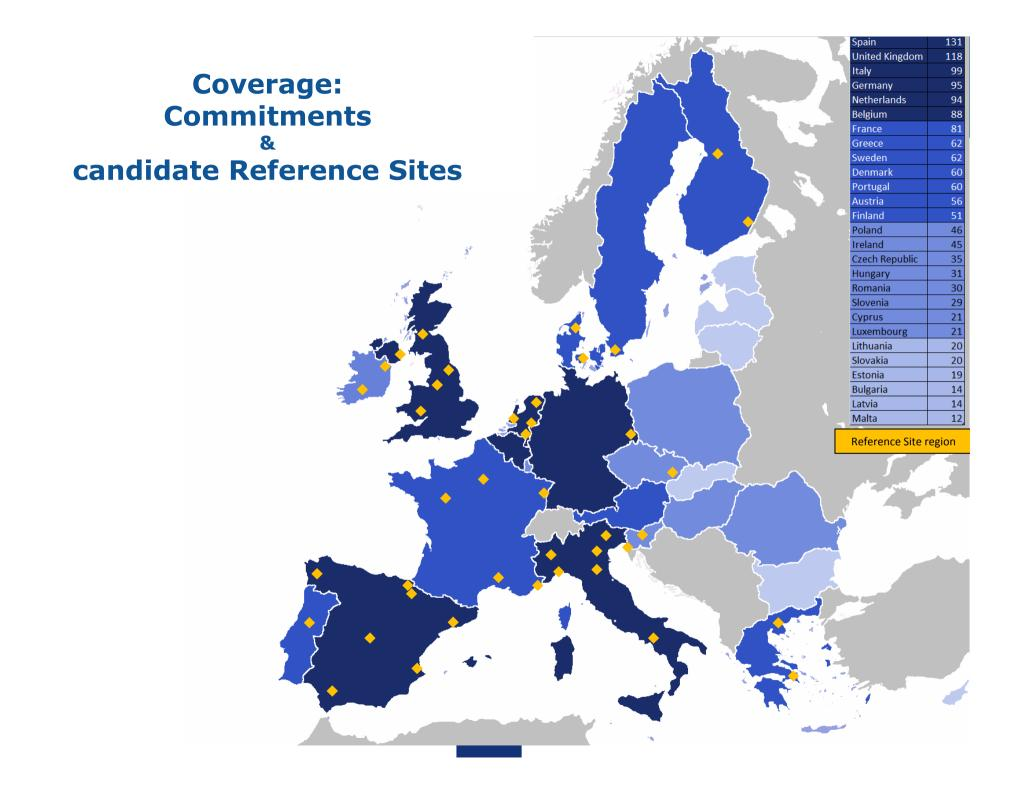
Integrated care for chronic conditions, inc. telecare



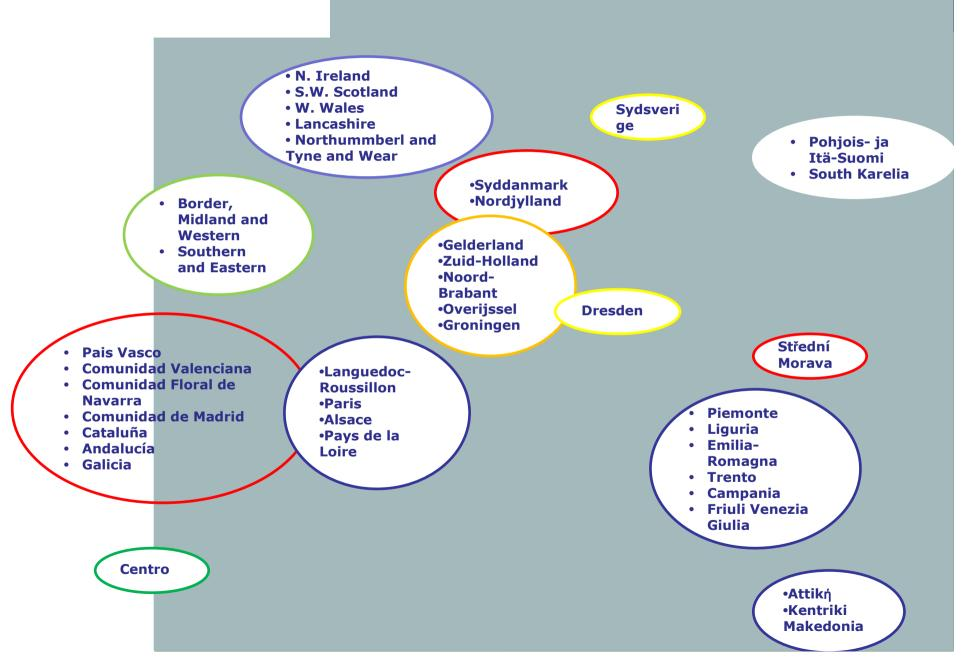
ICT solutions for independent living & active ageing



Age-friendly cities and environments



Reference Sites' Regions





Action Groups

6 Action Groups

6 Action PLANS

- - Governance doc

Consolidated Action PLAN



Reference Sites

54 APPLICATIONS



46 candidate Reference Sites



EIP REFERENCE SITES

Peer reviewed self-assessment process:

-methodology

-a questionnaire

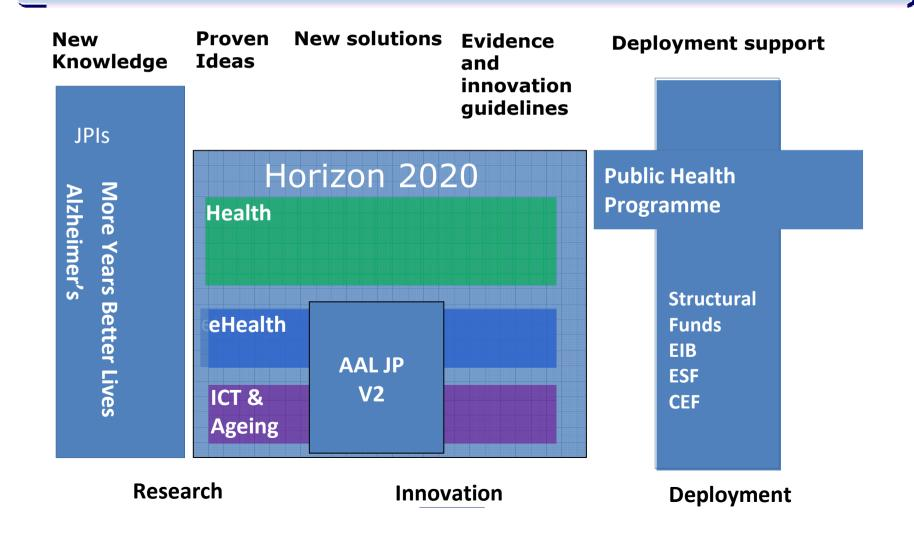
June 2013

-selection of confirmed Reference Sites

Ageing well – the EU picture

European Commission

Active and Healthy Ageing Partnership





6 Action Plans



Specific Deliverables

Collaboration - Governance

Measurable Outcomes

Monitoring

Adopted:
6 November 2012

Gaps for expanding in the future



EIP Monitoring Framework

Time path

HLY At birth +2 Healthy Life Years

Triple Win

Quality of Life

Sustainability of Care

Innovation-based Competitiveness

Esta

Establish the link \uparrow

Outcome indicators

Outcome indicators e.g:

- Less social isolation
- Decline in hospital bed days
- Increase in employment rate

Process indicators

Process indicators e.g:

- The population covered
- The number of SME's involved
- The amount of money invested

Individual actions

Individual Actions

JRC

December 2012: Baseline process indicators

April 2013:

Baseline outcome Indicators Updated process indicaors

November 2013:

First attempt to establish link Update process and outcome indicators

Expert group

Begin September 2012: Discussion process and outcome indicators

Action Groups

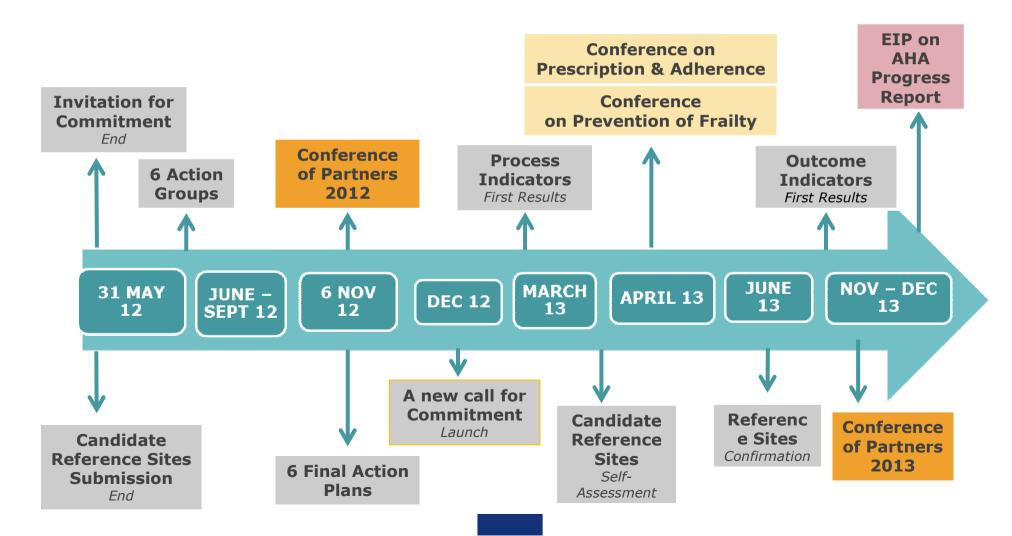
End September 2012: Discussion in AG process and outcome indicators

December 2012: AG members fill in Questionnaire process indicators

First half 2013
AG members fill in questionnaire outcome indicators



Milestones & next steps





Thank you!

More information

EIP Marketplace: https://webgate.ec.europa.eu/eipaha

EIPonAHA: ec.europa.eu/active-healthy-ageing